



Energy System Planning Models for cities

On limits of existent models and a new approach for models

tailored to the needs of developing countries

Outline

- What are we talking about and why?
- Existent ESPM Limits in city
- ESPM for city New approach
- Way forward

What are we talking about and why?



Contribution to post-2015 Development Agenda:



AND COMMUNITIES



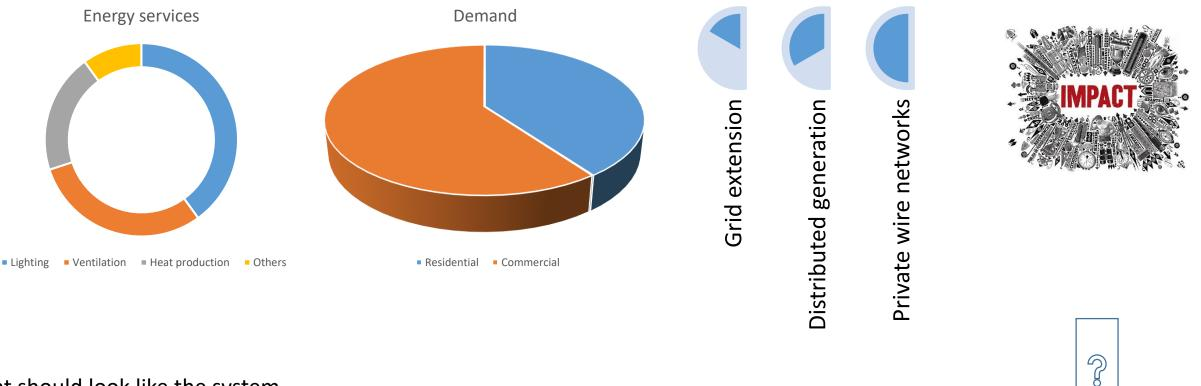






What are we talking about and why? - 2

Cities are complex systems (Allen, 1997); (Amaral and Ottino, 2004); (Batty, 2005).



What should look like the system future energy demand?

What is the system future demand? What are the supply options?





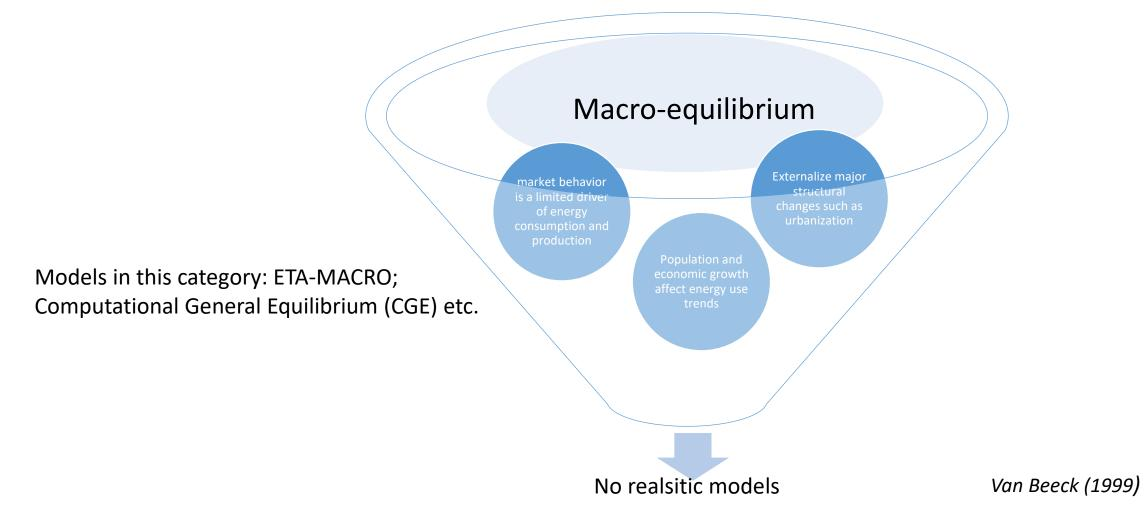
Existent ESPM – Limits in city

No replication – No adaptation





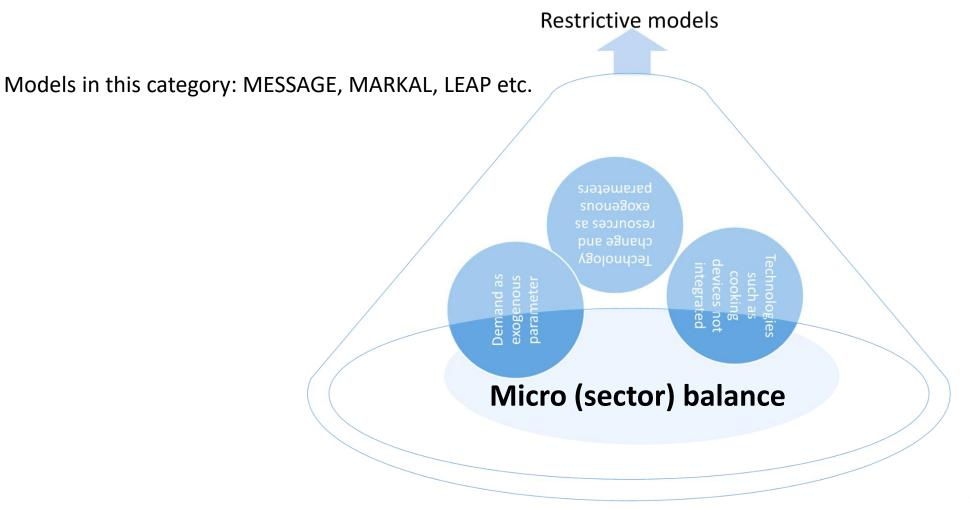
Top – down approach – Market biases







Bottom – up approach – Sector characteristics biases



Urban et al. (2007)





Sustainability dimensions in optimitization models

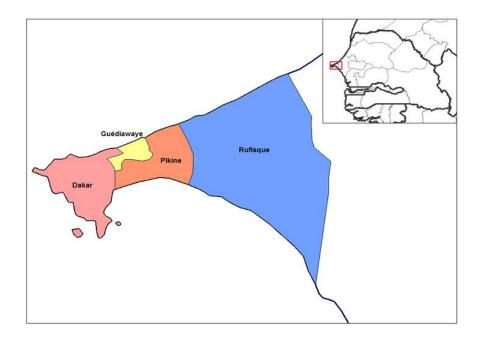
Etc. CO NOx Noise Environment Models in this category: MARKAL, Smoke CO₂ MESSAGE, LEAP, MAED etc. SO2 Acceptability Subsidies Access Payback Society Economy Etc. Compatibility Service life Etc. Costs Benefits NPV

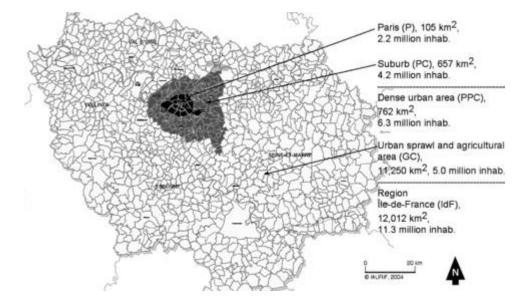




Existent ESPM – City boundaries?

Two production accounting methods of city energy flows: (1) Final energy; (2) Regional energy metabolism





Sabine Barles (2009) Metadata: Domestic fossil fuel consumption (2003, tonnes per capita)

- Paris (P): 1.8
- Paris suburbs (PC): 2.2
- Paris + suburbs (PPC): 2.1
- Urban Sprawl & Agricultural area: 2.6
- Ile de France: 2.3

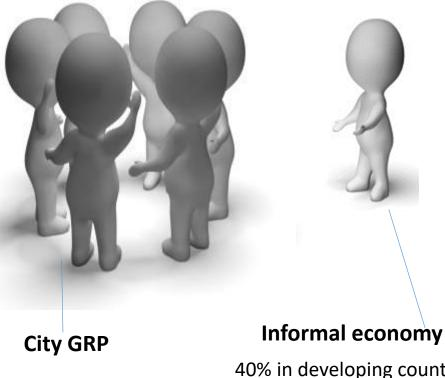




Existent ESPM – City Economy Metric?

- Gross Regional Economic Product (GRP) to apply the two consumption accounting methods
 - Regional economic activity (Dhakal, 2009)
 - I-O extended tables ((Pachauri, 2007), (Cohen et al., 2005), (Lenzen et al., 2004), and (Dey et al., 2007)

Utility curves exclude citizens without access and informal sector



40% in developing countries 17% in OECD countries (Schneider, 2005)





Existent ESPM – Limits on validity



The predictive capability of models formulating controlled man-made systems (incl. optimization models) is irrelevant, even if it is often overestimated (schrattenholzer, 1981) Were we in the field of literature, many of us would be serious candidates to authorship of fantastic novels. *Renato flores (2008) about CGE models*







ESPM for City

New approach

ESPM Emerging city - Methodology

1. Multi-criteria decision making (MCDM) methods



Method has to be **Adapted** to needs of the target system by integrating characteristics of the system such as: access limit, biomass for cooking etc. Method has to be **Inclusive** with an agent-based modeling approach that includes agents in informal sector Method has to be **reproducible** with "Black box" for automation of computations and replication of results

13


2. Energy landscaping to balance supply-demand

3. Mechanism design for scenario simulation





MCDM Methods – Step 1 Identification



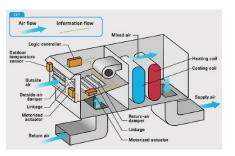
Consider multi-dimensions criteria of energy sustainability

Supply options



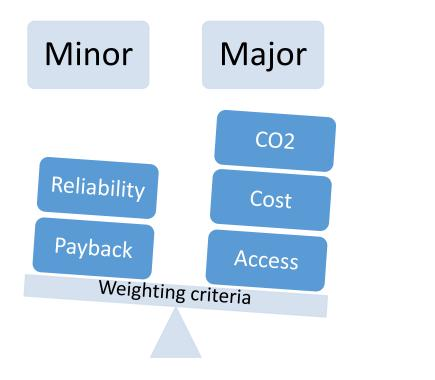
Demand options





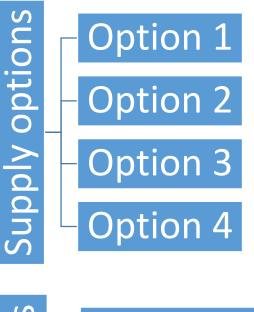


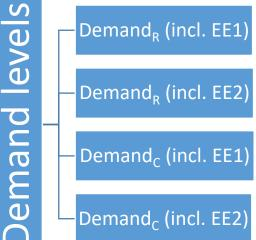
Energy Conomics MCDM Methods – Steps 2 (Weighting) & 3 (Selection)



Weighting methods:

- Analytic Hierarchy Process (AHP)
- Entropy









ESPM City – Balance Supply/ Demand

Sustainable Energy Landscaping

New energy infrastructure requires a paradigm shift from "energy for space to "energy from space" (Scheffran et al., 2015)



Optimal location of the demand (Biberacher and Gadocha, 2009)



Minimum distance between demand and supply (Masurowski et al., 2015)



Participatory planning (Petit et al., 2007) with tools

- 3D extensions (e.g ESRI's ArcScene)
- 3D Globe products (e.g NASA's World Wind)
- Open Source languages (e.g Virtual Reality Markup Language (VRML) and Extensible 3D (X3D) etc.





Scenarii analysis – Mechanism design

Mechanism Design is based on the concept of social choice that is simply an aggregation of the preferences of different agents having different objectives toward a single collective decision (Bistarelli et al., 2016)

Scenario 1: Aggregate supply (1) and N demands Bistarelli et al. (2016) Scenario 2: Aggregate demand (1) and N supplies













ESPM Emerging City – Way forward







Experimental validation Field application (Dakar, Senegal) Scientific validation Theory foundations of the approach

Automation Computing black box incl. formulae





Thank you for attention! Questions and contributions are welcome

<u>Contact</u>

Aminata Fall Vienna University of Technology Energy Economics Group Mail: amissfall@gmail.com