

Crowd-Sourcing Energy Poverty Data

Digital energy data collection for low income households at scale

A Thrie Energy Collective innovation



Presented by

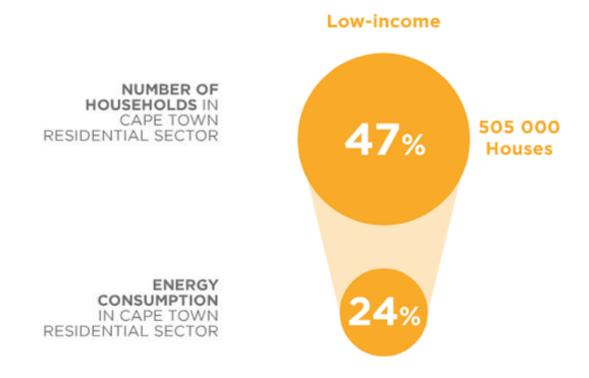
Kimenthrie Pillay

Director and Principal Consultant

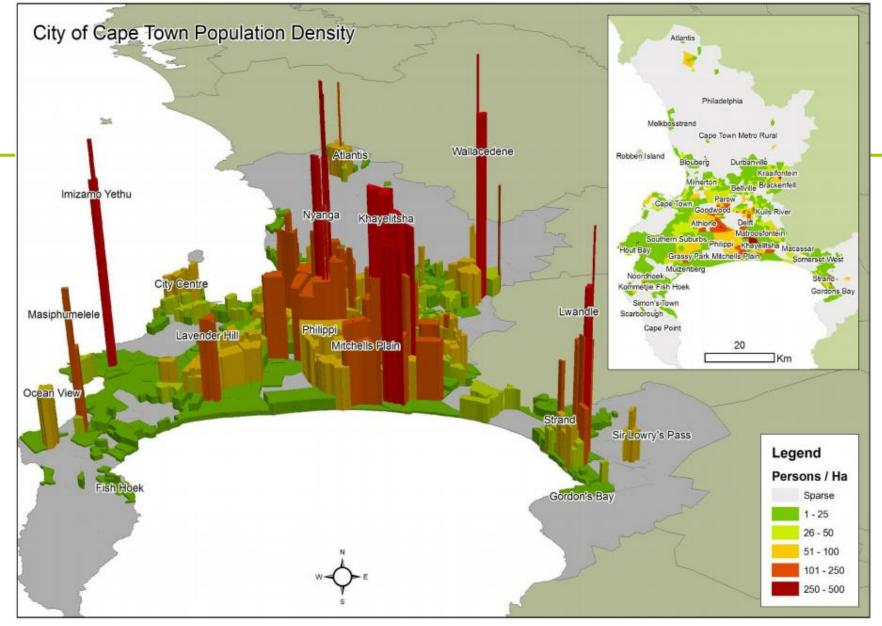
How do we understand energy poverty at scale?

Why do we need to do this?

- Large scale data collection for low income households
 - Focused on energy access and integration of sustainable energy technology







Turok, I., Hunter, R., Robinson, B., Swilling, M., & van Ryneveld, P. (2011). Towards resilient cities. Johannesburg: South African Cities Network.



Why do we need to do this?

- Large scale data collection for low income households
 - Focused on energy access and integration of sustainable energy technology
- Lack of accurate, up to date, large scale datasets



Why do we need to do this?

- Large scale data collection for low income households
 - Focused on energy access and integration of sustainable energy technology
- Lack of accurate, up to date, large scale datasets
- Large low income population
- Access to detail-rich "inaccessible" information



Figure 2: Africa Mobile Penetration 2Q 2012

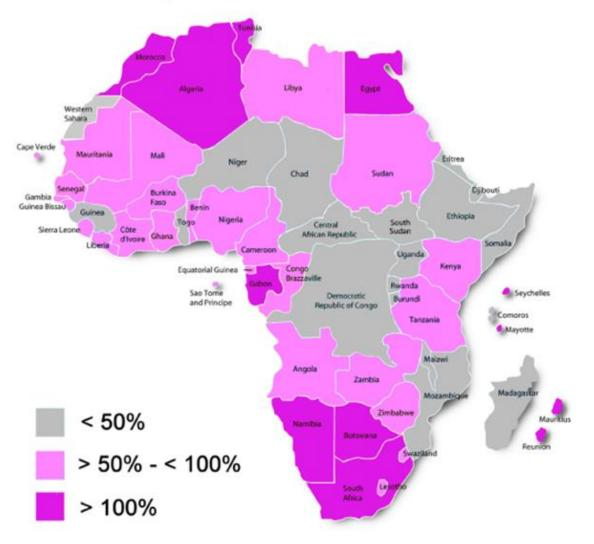
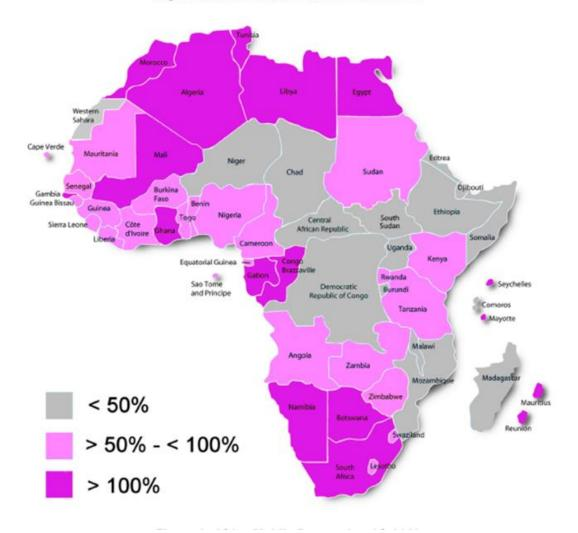
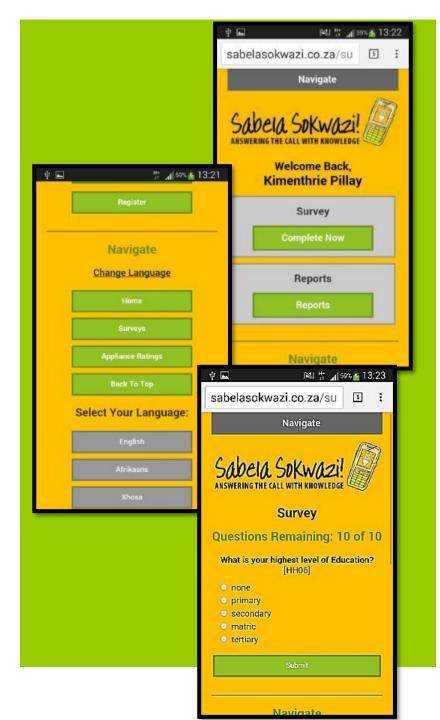


Figure 1: Africa Mobile Penetration 2Q 2013

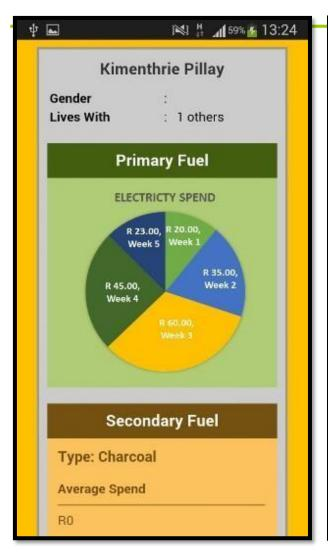


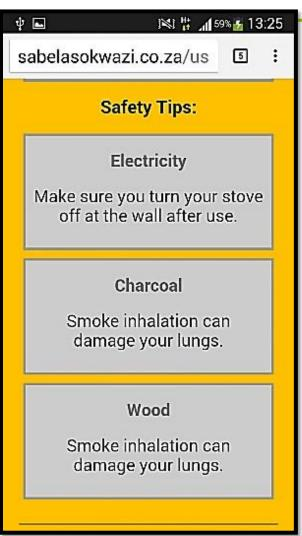


Survey & Question Design

- What fuels people are using?
- Why they use these fuels?
- What kinds of stove and lighting apparatus do people use?
- How much this is costing them on a weekly and monthly basis?

Co-development and social impact





Users are informed of their consumption on a weekly basis with cumulative energy reports showing how much they have spent on what fuel. The report also includes safety tips specific to the fuel being used in the household






Implementation

This study collected data from 200 households and nearly 300 households registered on the system







Technology accessible



- Technology accessible
- Three languages



- Technology accessible
- Three languages
- Responsive survey design



- Technology accessible
- Three languages
- Responsive survey design
- Use of incentives



- Technology accessible
- Three languages
- Responsive survey design
- Use of incentives
- Instant communication



- Technology accessible
- Three languages
- Responsive survey design
- Use of incentives
- Instant communication
- Large and interactive data sources

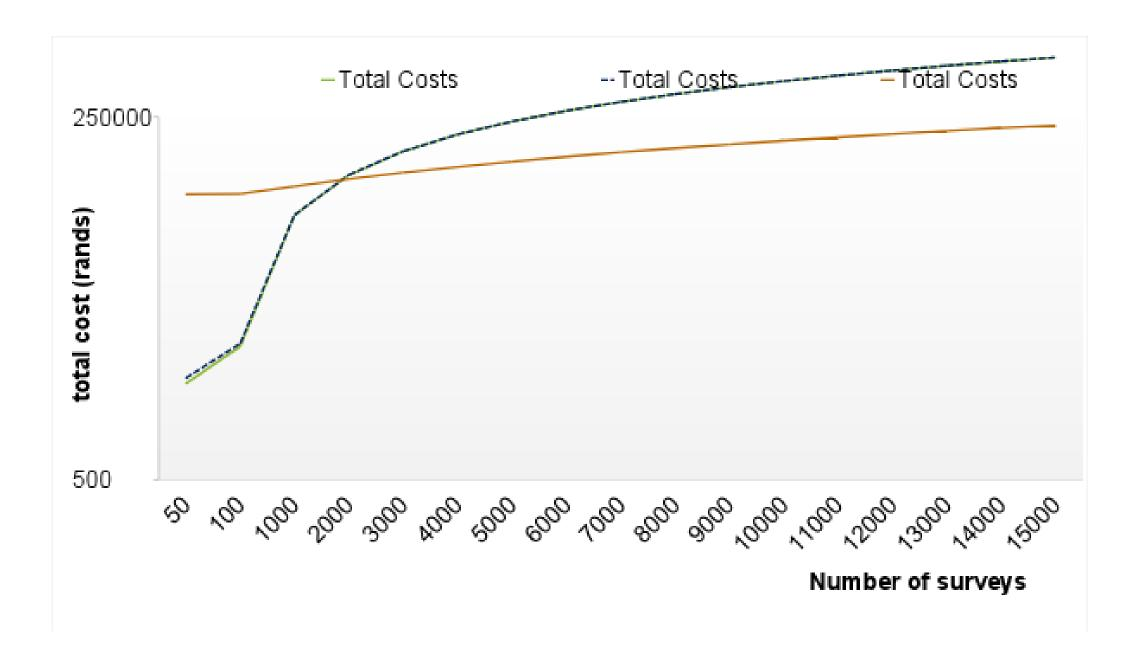


- Technology accessible
- Three languages
- Responsive survey design
- Use of incentives
- Instant communication
- Large and interactive data sources
- Wide reach



- Technology accessible
- Three languages
- Responsive survey design
- Use of incentives
- Instant communication
- Large and interactive data sources
- Wide reach
- Long term viability





Weeks Completed	7
First Registration	01 May 2015

Primary Fuel Expenditure

Week Week Week Week Week

4

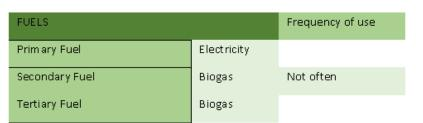
38

30 23

20

15 10

5





20			-	_	
36 30					■More than R100
25					■Between R50 & R10
20 18	_				■Between R30 & R50
10	-				■between R20 & R30
5 D	-		_		_ ■Leas than R20

DEMOGRAPHICS

ELECTRICITY		
Monthly Electricity	500	Kwh
Electrical Connection	Yes	
FBE	No	
Own Meter	Yes	
Satisfaction of energy supply for:	•	
Cooking	Adequate	#N/A
Heating	Adequate	#N/A
Cooling	Adequate	#N/A
Lighting	Adequate	#N/A

Nothing

Age	18		N
Gender	fem ale		N
Em ploym ent	yes		Р
Type of Employment	housekeeper		IN
Education	matric		PI
No# Hhold occupants	3		A
			In
Secondary Fuel Expenditure			Lo
■ More than R100			
■ Between R50 & R100			
■ Between R30 & R50			
■ between R20 & R30			
■ Leas than R20			

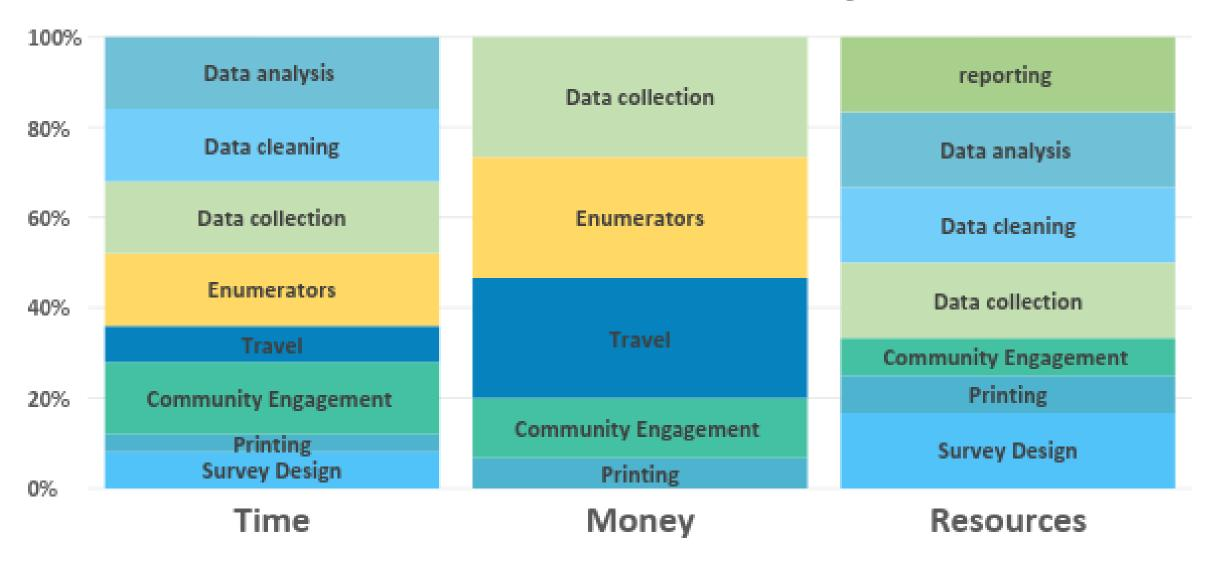
Lighting Fuel	Electricity		Education	
Number of electricity purchases in a week	5		Transpor	
Number of electricity purchases in a month	8		Shared C	
Period for no electricity	Never		Cell phor	
INCOME	6000			
PROJECT FEEDBACK				
Awareness	Pamphlet			
Incentive	I wanted to k	I wanted to know more about saving energy		
Lower incentive	Yes			
Appliance consumption calculator use	No			

Figure 1 Data Range for a single participant

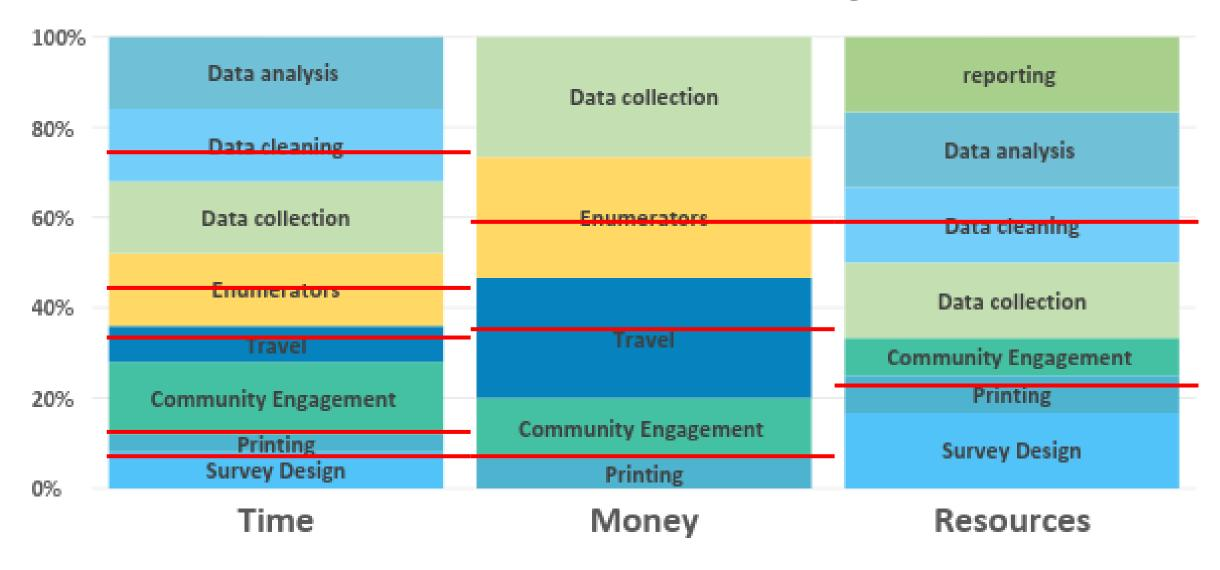
APPLIANCE OWNERSHIP	
Stove type	Electric
Fridge	Yes
TV	Yes
Cell phone Type	Samsung
Laptop or tablet?	Yes laptop
Working appliances	Yes

EXPENSES	
Groceries	2000
Fuel	500

How do we do it differently?



How do we do it differently?



















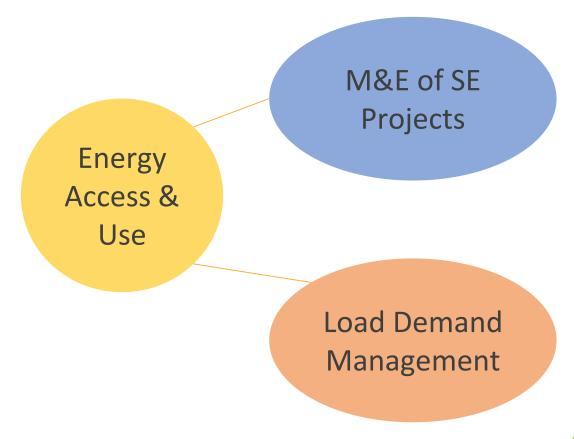




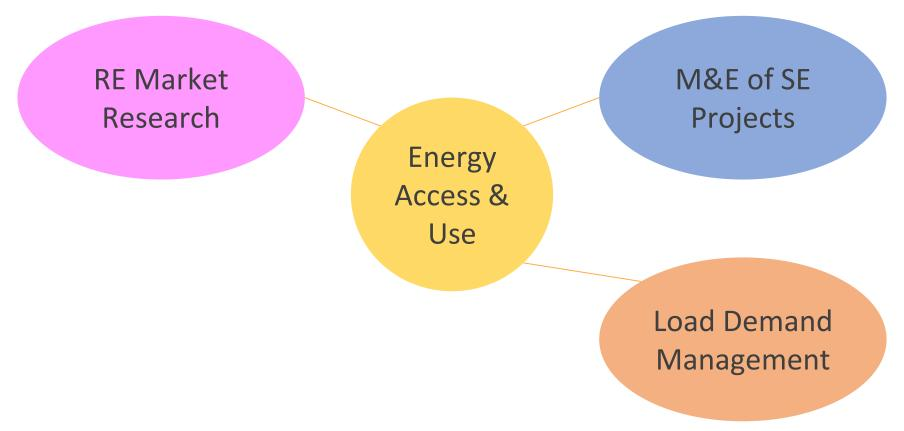
Energy Access & Use

> Load Demand Management

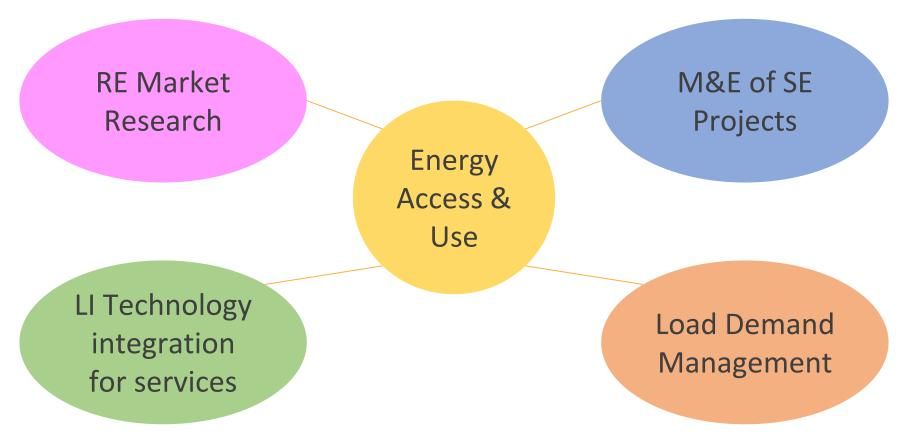










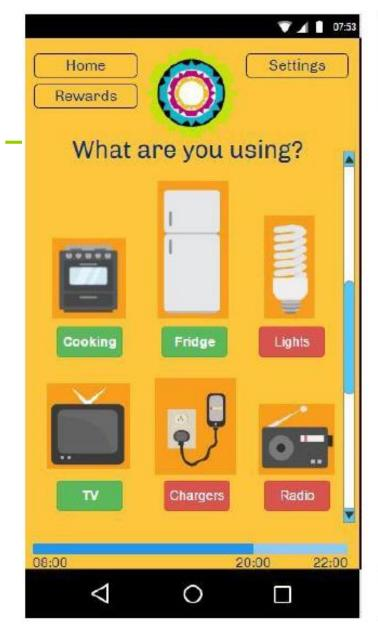


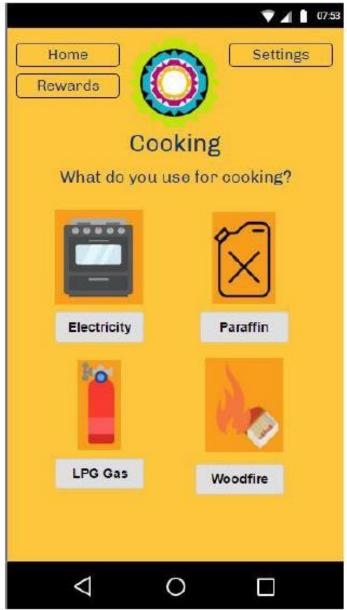


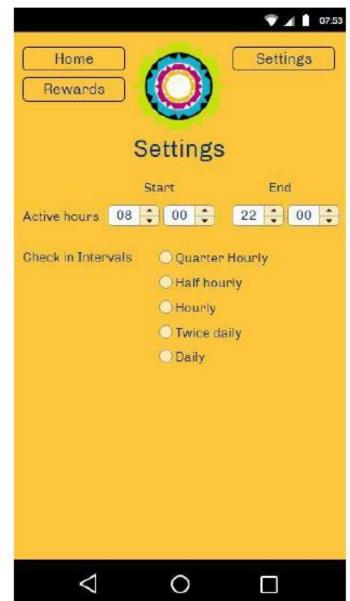


Thank you! Questions or Comments?

For more information go to www.thrienergycollective.com or contact info@thrienergycollective.com







Thrie

Energy Collective